# TECHNICAL INFORMATION Manual retractable probe housing





All brand and product names are registered trademarks of EXNER PROCESS EQUIPMENT GmbH

## Imprint

Issued by:

Exner Process Equipment GmbH Carl-Metz-Str. 26 D-76275 Ettlingen

Issue date:	2024-05-02
Effective:	25.10.2023
File:	Technical information Extract 850M 231025

© 2020, Dipl.-Ing. [Graduate Engineer] Detlef Exner

All rights reserved, also for the translation.

The contents of these operating instructions may only be reproduced with written approval from EXNER PROCESS EQUIPMENT GMBH, ETTLINGEN.

All technical specifications, drawings, etc. are subject to copyright protection law. We reserve the right to make technical changes.

Printed on chlorine and acid-free paper consisting of cellulose pulp.

## Table of contents

1	Тес	hnical da	ıta	4
	1.1	Materia	I properties	4
	1.2	Process	connections	4
	1.3	Sensors		4
	1.4	Dimensi	ions	5
	1.5	Environ	mental conditions	6
	1.6	EXtract	850M process conditions	6
	1.7	Identific	ation plate	6
2	Pro	duct des	cription	7
	2.1	Manual	retractable (probe) housing EXtract 850M	7
		2.1.1	Components	7
		2.1.2	Versions	7
		2.1.3	Drive	8
		2.1.4	Immersion depth	8
		2.1.5	Measurement	8
		2.1.6	Service	8
	2.2	Process	integration	
3	EXti	ract 850N	A order structure	10
4	Cer	tificates a	and compliances	11

## 1 Technical data

## 1.1 Material properties

Medium-wetted components				
Probe housing				
EXtract	Stainless steel version	Plastic version	Guide rings / Seals	
850M	1.4404/316 L	РР	PTFE / EPDM, FPM	

### 1.2 Process connections

Thread	
Stainless steel and plastic version	NPT 1" (external) or G1" (external)

Ingold	
Stainless steel and plastic version	Ingold DN25 G 1 1/4" O-ring position 28 mm

## 1.3 Sensors

Gel-filled sensor			
EXtract	l [mm]	d [mm]	PG
850M	120	12	13.5

	(	
Ø 12		5-7mm
·	<u> </u>	

### 1.4 Dimensions

#### Threaded versions





#### Versions with Ingold connection

160 mm

76 mm



36 mm

### 1.5 Environmental conditions

Ambient temperature -10...70 °C

Transport and storage temperature -20...80 °C

### 1.6 EXtract 850M process conditions

Max. permissible pressure PS: 6 bar (operable up to 2 bar)

Max. permissible temperature TS: 80 °C

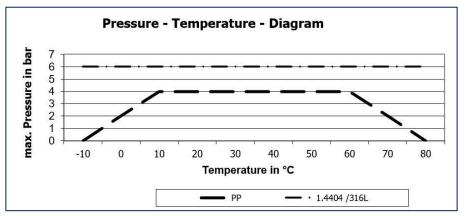


Fig. 1: Pressure temperature diagram EXtract 850M

## 1.7 Identification plate

EXtract 850M 4404-EPD-120-N10-1 SN:8234722206 Pmax: 6 bar Tmax: 80 °C

www.e-p-e.com

Fig. 2: Identification plate

## 2 Product description

2.1 Manual retractable (probe) housing EXtract 850M

#### 2.1.1 Components

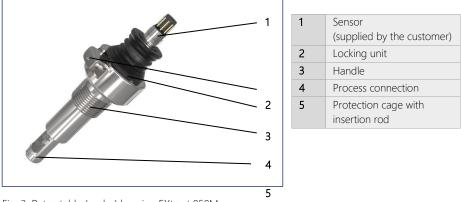


Fig. 3: Retractable (probe) housing EXtract 850M

#### 2.1.2 Versions

The EXtract retractable (probe) housing is attached to tanks or pipes using a suitable process connection. In order to do justice to the diverse process properties, the retractable (probe) housing Extract 850M is manufactured from stainless steel and plastic. Moreover you can select between different process connections and sealing materials. Cable protection can optionally be provided for the sensor used.

#### EXtract 850M

The probe housing EXtract 850M is a manually operated stainless steel or plastic retractable (probe) housing for the installation of Ø12 mm sensors on tanks or pipes.

The probe housing can be used for:

- Ø 12 mm/120 mm sensors with thread PG13,5 (pH glass and ISFET sensors, temperature, turbidity or optical sensors)
- Water / waste water

#### 2.1.3 Drive

The manual drive of the probe housing is a mechanical linear drive which immerses the sensor into the medium by moving the insertion rod.

#### 2.1.4 Immersion depth

The sensor immersion depth depends on the process connection selected ightarrow Chapter 3.5

#### 2.1.5 Measurement

If the limit of travel for the position "Measurement" is reached, the insertion rod is fixed by the integrated locking unit. The sensor in the insertion rod is permanently mounted in this position and must not be removed. The sensor measures the chemical or physical properties of the process liquid.

#### 2.1.6 Service

To remove the sensor, the probe housing must be moved to the "Service" position. For this, actuate the locking unit and pull the sensor out of the process using the handle until the insertion rod engages in the "Service" position.

Should the process pressure be so high that the locking unit is only hard to actuate or cannot be actuated, the sensor may not be removed without reduction of the process pressure.

## 2.2 Process integration

#### Pressure/Temperature

The pressure and temperature conditions are decisive for the selection of the suitable probe housing. Depending on the temperature and the material used, the retractable (probe) housing can be operated up to a pressure of 10 bar, operation up to 2 bar process pressure is possible!

The process temperature must lie between -10 °C and 80 °C.

#### NOTE

Observe the pressure and temperature diagrams in  $\rightarrow$  Chapter 3.

#### Installation position

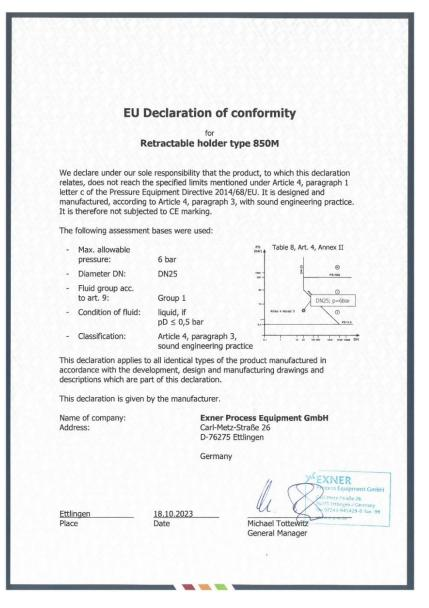
In principle, the probe housing can be operated in any position. To receive reliable measurement results, the properties of the sensor selected are decisive.

## 3 EXtract 850M order structure

	Code	Materia	Material (medium-wetted)			
	4404	Stainless steel, 1.4404 / 316 L				
	PP	PP				
	XXXX	Special	ecial version			
		Code	Sealing	Sealing material (medium-wetted)		
		EDP	EPDM	(FDA, US	SP VI)	
		FPM	FPM			
		XXX	Special	version		
			Code	Sensor	,	
			120	120 mr	n PG 13,5 g	gel filled Ø 12mm
			XXX Special version			
				Code Process connection		connection
				N10	NPT 1" (e	external)
				G10	G 1" (exte	ernal)
				IN28		
				XXX		
					Code	Cable protection
					0	Without
					1	With cable protection
					Х	Special version
EXtract 850M						Order number

Example: EXtract 850M-4404-EPD-120-N10-0

## 4 Certificates and compliances





Exner Process Equipment GmbH Carl-Metz-Str. 26 D-76275 Ettlingen Germany tel +49 (0)7243-94 54 29-0 fax +49 (0)7243-94 54 29-99 mail info@e-p-e.de

www.e-p-e.com